PAPER • OPEN ACCESS

Neutron capture measurement at the n TOF facility of the ²⁰⁴TI and ²⁰⁵TI s-process branching points

To cite this article: A Casanovas et al 2020 J. Phys.: Conf. Ser. 1668 012005

View the article online for updates and enhancements.



This content was downloaded from IP address 192.107.67.222 on 16/09/2021 at 11:27

Neutron capture measurement at the n_TOF facility of the ²⁰⁴Tl and ²⁰⁵Tl s-process branching points

1668 (2020) 012005

A Casanovas¹, A E Tarifeño-Saldivia¹, C Domingo-Pardo², F Calviño¹, E Maugeri³, C Guerrero⁴, J Lerendegui-Marco^{4,2}, R Dressler³, S Heinitz³, D Schumann³, J L Tain², J M Quesada⁴, O Aberle⁵, V Alcayne⁶, S Amaducci^{7,8}, J Andrzejewski⁹, L Audouin¹⁰, V Babiano-Suarez², M Bacak^{5,11,12}, J Balibrea², M Barbagallo^{5,13}, S Bennett¹⁴, E Berthoumieux¹², D Bosnar¹⁵, A S Brown¹⁶, M Busso^{17,18}, M Caamaño¹⁹, L Caballero², M Calviani⁵, D Cano-Ott⁶, F Cerutti⁵, E Chiaveri^{5,14}, N Colonna¹³, G P Cortés¹, M A Cortés-Giraldo⁴, L Cosentino⁷, S Cristallo^{17,20}, L A Damone^{13,21}, P J Davies¹⁴, M Diakaki²², M Dietz²³, Q Ducasse²⁴, E Dupont¹², I Durán¹⁹, Z Eleme²⁵, B Fernández-Domíngez¹⁹, A Ferrari⁵, I Ferro-Gonçalves²⁶, P Finocchiaro⁷, V Furman²⁷, R Garg²³, A Gawlik⁹, S Gilardoni⁵, K Göbel²⁸, E González-Romero⁶, F Gunsing¹², J Heyse²⁹, D G Jenkins¹⁶, E Jericha¹¹, U Jiri³, A Junghans³⁰, Y Kadi⁵, F Käppeler³¹, A Kimura³², I Knapová³³, M Kokkoris²², Y Kopatch²⁷, M Krtička³³, D Kurtulgil²⁸, I Ladarescu², C Lederer-Woods²³, S.-J Lonsdale²³, D Macina⁵, A Manna^{34,35}, T Martínez⁶, A Masi⁵, C Massimi^{34,35}, P F Mastinu³⁶, M Mastromarco⁵, A Mazzone^{13,37}, E Mendoza⁶, A Mengoni^{38,34}, V Michalopoulou^{5,22}, P M Milazzo³⁹, M A Millán-Callado⁴, F Mingrone⁵, J Moreno-Soto¹², A Musumarra^{7,8}, A Negret⁴⁰, F Ogállar⁴¹, A Oprea⁴⁰, N Patronis²⁵, A Pavlik⁴², J Perkowski⁹, C Petrone⁴⁰, L Piersanti^{17,20}, E Pirovano²⁴, I Porras⁴¹, J Praena⁴¹, D Ramos Doval¹⁰, R Reifarth²⁸, D Rochman³, C Rubbia⁵, M Sabaté-Gilarte^{4,5}, A Saxena⁴³, P Schillebeeckx²⁹, A Sekhar¹⁴, A G Smith¹⁴, N Sosnin¹⁴, P Sprung³, A Stamatopoulos²², G Tagliente¹³, L Tassan-Got^{5,22,10}, B Thomas²⁸, P Torres-Sánchez⁴¹, A Tsinganis⁵, S Urlass^{5,30}, S Valenta³³, G Vannini^{34,35}, V Variale¹³, P Vaz²⁶, A Ventura³⁴, D Vescovi^{17,44}, V Vlachoudis⁵, R Vlastou²², A Wallner⁴⁵, P J Woods²³, T J Wright¹⁴, P $\check{\mathbf{Z}}$ ugec¹⁵ and U Koester⁴⁶

³ Paul Scherrer Institut (PSI), Villigen, Switzerland



¹ Universitat Politècnica de Catalunya, Spain

² Instituto de Física Corpuscular, CSIC - Universidad de Valencia, Spain

Nuclear Physics in Astrophysics IX (NPA-IX)

Journal of Physics: Conference Series

Neutron capture measurement in ²⁰⁴Tl and ²⁰⁵Tl at n_TOF (CERN)

⁴ Universidad de Sevilla, Spain

⁵ European Organization for Nuclear Research (CERN), Switzerland

 6 Centro de Investigaciones Energéticas Medioambientales y Tecnológicas (CIEMAT),
Spain

⁷ INFN Laboratori Nazionali del Sud, Catania, Italy

⁸ Dipartimento di Fisica e Astronomia, Università di Catania, Italy

⁹ University of Lodz, Poland

 10 IPN, CNRS-IN2P3, Univ. Paris-Sud, Université Paris-Saclay, F-91406 Orsay Cedex,France

¹¹ Technische Universität Wien, Austria

- ¹² CEA Saclay, Irfu, Université Paris-Saclay, Gif-sur-Yvette, France
- ¹³ Istituto Nazionale di Fisica Nucleare, Bari, Italy
- ¹⁴ University of Manchester, United Kingdom
- ¹⁵ Department of Physics, Faculty of Science, University of Zagreb, Croatia
- ¹⁶ University of York, United Kingdom
- 17 Istituto Nazionale di Fisica Nazionale, Perugia, Italy
- 18 Dipartimento di Fisica e Geologia, Università di Perugia, Italy
- ¹⁹ University of Santiago de Compostela, Spain
- 20 Istituto Nazionale di Astrofisica Osservatorio Astronomico d'Abruzzo, Italy
- 21 Dipartimento di Fisica, Università degli Studi di Bari, Italy
- $^{\rm 22}$ National Technical University of Athens, Greece
- 23 School of Physics and Astronomy, University of Edinburgh, United Kingdom
- ²⁴ Physikalisch-Technische Bundesanstalt (PTB), Bundesallee 100, 38116

Braunschweig, Germany

- ²⁵ University of Ioannina, Greece
- ²⁶ Instituto Superior Técnico, Lisbon, Portugal
- ²⁷ Joint Institute for Nuclear Research (JINR), Dubna, Russia
- ²⁸ Goethe University Frankfurt, Germany
- ²⁹ European Commission, Joint Research Centre, Geel, Retieseweg 111, B-2440 Geel, Belgium
- ³⁰ Helmholtz-Zentrum Dresden-Rossendorf, Germany
- ³¹ Karlsruhe Institute of Technology, Campus North, IKP, 76021 Karlsruhe, Germany
- ³² Japan Atomic Energy Agency (JAEA), Tokai-mura, Japan
- ³³ Charles University, Prague, Czech Republic
- ³⁴ Istituto Nazionale di Fisica Nucleare, Sezione di Bologna, Italy
- 35 Dipartimento di Fisica e Astronomia, Università di Bologna, Italy
- 36 Istituto Nazionale di Fisica Nucleare, Sezione di Legnaro, Italy
- ³⁷ Consiglio Nazionale delle Ricerche, Bari, Italy

³⁸ Agenzia nazionale per le nuove tecnologie, l'energia e lo sviluppo economico sostenibile (ENEA), Bologna, Italy

³⁹ Istituto Nazionale di Fisica Nazionale, Trieste, Italy

⁴⁰ Horia Hulubei National Institute of Physics and Nuclear Engineering

(IFIN-HH),Bucharest

- 41 University of Granada, Spain
- ⁴² University of Vienna, Faculty of Physics, Vienna, Austria
- ⁴³ Bhabha Atomic Research Centre (BARC), India
- 44 Gran Sasso Science Institute (GSSI), L'Aquila, Italy
- 45 Australian National University, Canberra, Australia
- 46 Institute Laue Langevin (ILL), Grenoble, France

E-mail: adria.casanovas@upc.edu

Neutron capture measurement in ²⁰⁴Tl and ²⁰⁵Tl at n_TOF (CERN)

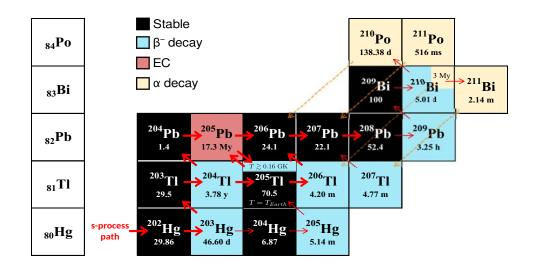
October 2019

Abstract. Neutron capture cross sections are one of the fundamental nuclear data in the study of the s (*slow*) process of nucleosynthesis. More interestingly, the competition between the capture and the decay rates in some unstable nuclei determines the local isotopic abundance pattern. Since decay rates are often sensible to temperature and electron density, the study of the nuclear properties of these nuclei can provide valuable constraints to the physical magnitudes of the nucleosynthesis stellar environment. Here we report on the capture cross section measurement of two thallium isotopes, ²⁰⁴Tl and ²⁰⁵Tl performed by the time-of-flight technique at the n_TOF facility at CERN. At some particular stellar s-process environments, the decay of both nuclei is strongly enhanced, and determines decisively the abundance of two s-only isotopes of lead, ²⁰⁴Pb and ²⁰⁵Pb. The latter, as a long-lived radioactive nucleus, has potential use as a chronometer of the last s-process events that contributed to final solar isotopic abundances.

1. Introduction

Approximately half of the solar elemental abundances heavier than iron are produced by the so-called s-process of stellar nucleosynthesis. This is characterized by successive neutron capture and beta decay reactions, following the path of the valley of stability. An up to date review of the s-process, including a detailed analysis of the stellar scenarios where it occurs, can be found in [1]. Elements with A > 90 are mainly produced in the main s-process, which takes places in the Asymptotic Giant Branch (AGB) phase of low mass $(1.5-3 M_{\odot})$, thermally pulsating stars. During the AGB phase, s-process happens in two main environments, characterized by different physical conditions. Between two Thermal Pulse (TP) episodes, H is burned radiatively in a shell at the bottom of the convective envelope. In the ashes of the H-burning shell, conditions are such that a $^{13}\mathrm{C}$ pocket forms, and neutrons are released by the ${}^{13}C(\alpha,n)$ reaction. When temperature approaches ~ $0.9 \cdot 10^8$ K (corresponding to $kT \sim 8$ keV), neutron densities of ~ 10^7 cm⁻³ trigger the s-process. But in the recurrent TP episodes, the convective flash fusion of the accumulated He-shell during the interpulse rises the temperature up to $\sim 3 \cdot 10^8$ K (corresponding to $kT \sim 26$ keV). This enables the release of neutrons by the partial activation of the ${}^{22}Ne(\alpha,n)$ reaction. Although these events last for a few years, neutron densities can reach up to ~ 10^{10} cm⁻³, changing the isotopic patterns around some particular isotopes.

Along the s-process path, some nuclei are radioactive, with half-lives from a few years to thousands of years. In these, the neutron capture rates may compete with their decay rates. In some cases, the high temperature reached during the TP can enhance the decay of this nuclei, changing considerably their capture-to-decay ratio. When this occurs, the usual path of the nucleosynthesis process is changed, which affects the abundances of stable nuclei immediately following the unstable species. Hence, by affecting local isotopic ratios, these nuclei -which receive the name of *branching points*-



Neutron capture measurement in 204 Tl and 205 Tl at n_TOF (CERN)

Figure 1: The s-process in its termination area, in the mass region A = 203 - 210. Thick red arrows represent the main s-process path, while thin arrows indicate secondary paths. From $\sim 1.6 \cdot 10^8$ K, a temperature which is easily reached and surpassed during TP events, the ²⁰⁵Tl decay becomes relevant, and even exceeds that of ²⁰⁵Pb.

become probes of the stellar conditions where they are produced. However, to achieve that it is necessary to know their neutron capture cross section, and β^- decay rates.

²⁰⁴Tl and ²⁰⁵Tl are relevant branching points because of their situation in the endpoint of the s-process path (figure 1). This region, which comprises nuclei with A = 203 - 210, is of special interest. Due to the proximity of the neutron shell closure, ²⁰⁵Tl, ²⁰⁶Pb, ²⁰⁷Pb, and especially the double magic nucleus ²⁰⁸Pb, form the third s-process peak of abundances. In addition, ²⁰⁴Pb and the radioactive ²⁰⁵Pb are produced only by the s-process. The latter, with a half-life of 17.3 My, has several cosmochemical applications [2]. On top of that, it has the potential to be used as a chronometer of the last s-process events that contributed to the Solar System [3][4]. The TP physical conditions enhance strongly the decay of ²⁰⁴Tl to ²⁰⁴Pb, and activate that of the terrestrially stable ²⁰⁵Tl to ²⁰⁵Pb, by bound state β^- decay [3]. Therefore, the capture cross section of both, by competing with their decay rate, is crucial to determine the final abundances of ²⁰⁴Pb and ²⁰⁵Pb.

In this work we present the neutron capture experiments on 204 Tl and 205 Tl performed at the n_TOF facility at CERN, in the neutron energy range of astrophysical interest (1 eV to 100 keV). The experiments were carried out in 2015 and 2018, respectively.

1668 (2020) 012005 doi:10.1088/1742-6596/1668/1/012005

Neutron capture measurement in ^{204}Tl and ^{205}Tl at $n_{-}TOF$ (CERN)

2. Experiment

2.1. Samples

The sample employed to measure the ²⁰⁴Tl(n, γ) reaction was a 260 mg pellet of Tl₂O₃, enriched up to 4% in ²⁰⁴Tl by neutron irradiation in the ILL (Grenoble) nuclear reactor. The total mass of ²⁰⁴Tl at the time of the experiment was 9 mg. It was encapsulated in a quartz ampoule to reduce the β radiation, which caused a secondary bremsstrahlung background. Total ²⁰⁴Tl activity at the time of the experiment was 150 GBq, in addition to 370 kBq of ⁶⁰Co. The presence of the latter arose from activation of a small impurity (< 0.3 ppm) of natural Co in the Tl₂O₃ seed pellet. The two gamma rays, with energies 1.17 and 1.33 MeV, coming from the ⁶⁰Co decay were the main contributor to photon background at energies above 800 keV. Another issue was that, after irradiation, there was high uncertainty in the exact sample position in the quartz container, and close manipulation was not possible. Therefore, in order to guarantee that most of the sample would be irradiated upon insertion in the neutron beam, a remote gamma-ray scanning of the ampoule was carried out. More details can be found in [5].

For the ²⁰⁵Tl(n, γ) measurement, a >99% enriched Tl₂O₃ sample had been prepared. However, in the first hours of measurement a high contamination of bromine was identified in the data. Bromine isotopes have very high number of capture resonances in the same range of ²⁰⁵Tl, and thus the measurement was not feasible under these conditions. Fortunately, thanks to the radiochemistry laboratory of PSI an alternative sample of natural thallium could be produced in time for the experiment. Natural thallium contains 70.5% of ²⁰⁵Tl whereas the remaining 29.5% is ²⁰³Tl. The latter has a high capture cross section as well, but it had been measured recently for the ²⁰⁴Tl campaign. Furthermore, capture resonance spacing is relatively high in thallium isotopes, and thus the chance of overlapping resonances is low. The final sample had a mass of 3.6 g of ^{nat}Tl, which corresponds to 2.6 g of ²⁰⁵Tl. It was pressed into a cylindrical pellet of radius 1 cm, and thickness of 2 mm. Due to the high toxicity of thallium, it was enclosed in a PEEK capsule for the experiment.

2.2. Measurement and analysis methods

The capture experiments were conducted at the n_TOF Experimental Area 1 (EAR1). At n_TOF neutrons are produced by impinging pulses of $7 \cdot 10^{12}$ protons, accelerated to 20 GeV/c by the Proton Synchrotron (PS), in a lead target. In the ensuing spallation reactions, about 300 neutrons per proton are released, which makes n_TOF the most luminous facility of its kind. The energy of the neutrons is determined by the time-of-flight technique at the experimental area. Thanks to the long flight path of 184 m, a very high resolution in neutron energy is attained in a wide energy range. The prompt gamma rays that follow the neutron capture are counted by means of four C₆D₆ detectors, which have been optimized specifically for a very low neutron sensitivity. The raw counting rate is converted into reaction yield by applying the Pulse Height

Neutron capture measurement in ^{204}Tl and ^{205}Tl at $n_{-}TOF$ (CERN)

Weighting Technique [6][7], and the absolute yield normalization is obtained by applying the gold saturated resonance method [8]. Background signals are subtracted from the yield, but this requires identifying the different sources. First of all, for 204 Tl the huge photon background coming from the sample activity is measured by recording data without beam. There are two other sources of background photons, which are estimated separately: those coming in the beam and scattered by the sample, and those produced by the capture, anywhere in the experimental hall, arising from neutrons previously scattered in the sample. In the first case, the background is estimated by employing a natural lead sample, which is a high photon scatterer. In the second case, a light element like ^{nat}C which scatters mostly neutrons, is employed. Finally, the contribution of the different sample containers was measured using dummy samples. The n_TOF neutron flux is known with a 2% precision from 100 eV to 10 keV, and with a 5% in the 10 to 100 keV range [9]. The neutron counting rate is continuously monitored along the measurement by four silicon detectors.

The capture yield, in the Resolved Resonance Region (RRR), has been analysed with the bayesian R-Matrix analysis tool SAMMY [10]. In the RRR, SAMMY reconstructs the theoretical cross section using the Reich-Moore approximation to the R-Matrix formalism. It includes corrections for thermal broadening and sample thickness effects, like multiple-scattering and self-shielding.

3. Preliminary results and outlook

We report here on the first time ever direct measurement of ²⁰⁴Tl capture resonances up to 1 keV. R-Matrix fits of the resonances, compared to those predicted by the evaluations, are plotted in figures 2 and 3. Final determination of the resonance areas, limited up to a few keV, is being currently carried out. The main challenge for the analysis is the very low total mass of ²⁰⁴Tl present, together with the dominant presence of ²⁰³Tl resonances (figure 3). We expect that the new data will be useful to set an upper limit to evaluated cross section libraries, and will aid future calculations of the cross section for astrophysical applications.

Concerning the ²⁰⁵Tl(n, γ) measurement, a preliminary analysis of the yield shows that clear identification of capture resonances is possible up to at least 100 keV (figure 4). Additionally, we expect to provide an averaged cross section for the Unresolved Resonance Region beyond 100 keV. All this combined together, should allow for a reliable determination of the Maxwellian Averaged Cross Section (MACS) at 25-30 keV, the range of kT temperatures reached during the TP stellar events, when the decay of ²⁰⁵Tl to ²⁰⁵Pb is more strongly enhanced. It is opportune noting here that a measurement of the bound state β^- decay of highly ionized ²⁰⁵Tl is scheduled for next year at the Experimental Storage Ring (ESR) at GSI (Germany) [11]. The knowledge of both the decay rate and the capture cross section should allow for a comprehensive analysis of the role of the ²⁰⁵Tl during s-process nucleosynthesis.

1668 (2020) 012005 doi:10.1088/1742-6596/1668/1/012005

Neutron capture measurement in ²⁰⁴Tl and ²⁰⁵Tl at n_TOF (CERN)

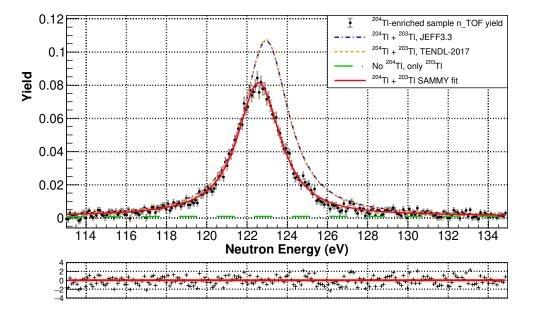


Figure 2: Fit with SAMMY of the 122 eV resonance of 204 Tl (n,γ) in the 204 Tl-enriched sample data (red solid line). For comparison, the evaluated cross section for the JEFF-3.3 (based on TENDL-2015) and TENDL-2017 evaluations is also plotted.

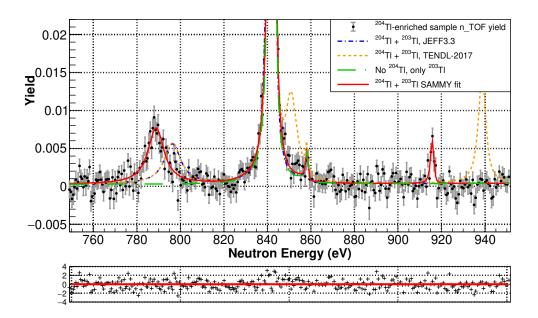


Figure 3: Fit of the 204 Tl(n, γ) resonances at 789 and 915 eV. The green dashed line corresponds to a fit without 204 Tl resonances of the 204 Tl-enriched sample data. The resonances at 842 and 857 eV belong to capture in 203 Tl.

1668 (2020) 012005 doi:10.1088/1742-6596/1668/1/012005

Neutron capture measurement in ²⁰⁴Tl and ²⁰⁵Tl at n_TOF (CERN)

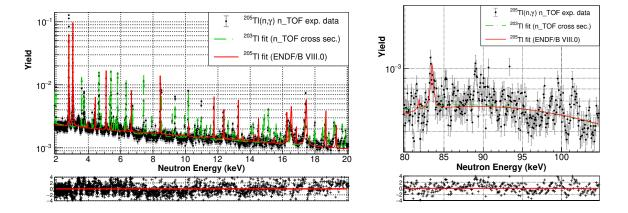


Figure 4: (a): Yield of the ${}^{205}\text{Tl}(n,\gamma)$ reaction in the range from 2 to 20 keV. A Very preliminary fit of ${}^{205}\text{Tl}$ capture resonances is plotted (solid red line), using the ENDF/B-VIII.0 evaluation. The green dashed line are ${}^{203}\text{Tl}$ capture resonances, employing the data from the 2015 ${}^{203}\text{Tl}(n,\gamma)$ n_TOF measurement. (b) The experimental ${}^{205}\text{Tl}(n,\gamma)$ yield close to 100 keV, where resonances are clearly visible at 89, 99 and 102 keV.

Nuclear Physics in Astrophysics IX (NPA-IX)

1668 (2020) 012005 doi:10.1088/1742-6596/1668/1/012005

Neutron capture measurement in ²⁰⁴Tl and ²⁰⁵Tl at n_TOF (CERN)

References

- [1] Käppeler F, Gallino R, Bisterzo S & Aoki W 2011 Rev. Mod. Phys. 83(1) 157-193 URL https://link.aps.org/doi/10.1103/RevModPhys.83.157
- [2] Palk C et al. 2018 Meteorit. Planet. Sci. 53 167-186 (Preprint https://onlinelibrary.wiley.com/doi/pdf/10.1111/maps.12989)
- [3] Yokoi K, Takahashi K & Arnould M 1985 Astron. Astrophys. 145 339-346
- [4] Baker R. Schnbchler М, Rehkmper М. Williams Η & Halliday А Sci.472010EarthPlanet. Lett. $\mathbf{291}$ 39ISSN 0012-821XURL http://www.sciencedirect.com/science/article/pii/S0012821X10000075
- [5] Tarifeño-Saldivia A 2015 Characterization of the spatial distribution of high radioactive targets for capture cross section measurements of s-process branching nuclei at CERN n_TOF CHANDA Workshop on Target Preparation
- [6] Macklin R L & Gibbons J H 1967 Phys. Rev. 159(4) 1007-1012 URL https://link.aps.org/doi/10.1103/PhysRev.159.1007
- [7] Abbondanno U et al. 2004 Nucl. Instrum. Methods Phys. Res., Sect. A 521 454 467 ISSN 0168-9002 URL http://www.sciencedirect.com/science/article/pii/S0168900203029425
- [8] Macklin R L, Halperin J & Winters R R 1979 Nucl. Instrum. Methods 164 213 214 ISSN 0029-554X URL http://www.sciencedirect.com/science/article/pii/0029554X79904579
- [9] Barbagallo M et al. 2013 Eur. Phys. J. A 49 156 ISSN 1434-601X URL https://doi.org/10.1140/epja/i2013-13156-x
- [10] Larson N M 2008 Updated user's guide for sammy: Multilevel r-matrix fits to neutron data using bayes' equations Tech. rep. Oak Ridge National Laboratory
- [11] Litvinov Y A 2017 Proposal E121: "measurement of the bound-state beta decay of bare ²⁰⁵Tl ions" Tech. rep. GSI